# AMORIM CORK

# CARBON FOOTPRINT

Twin Top®

Executive Summary
02-13-2025, v1



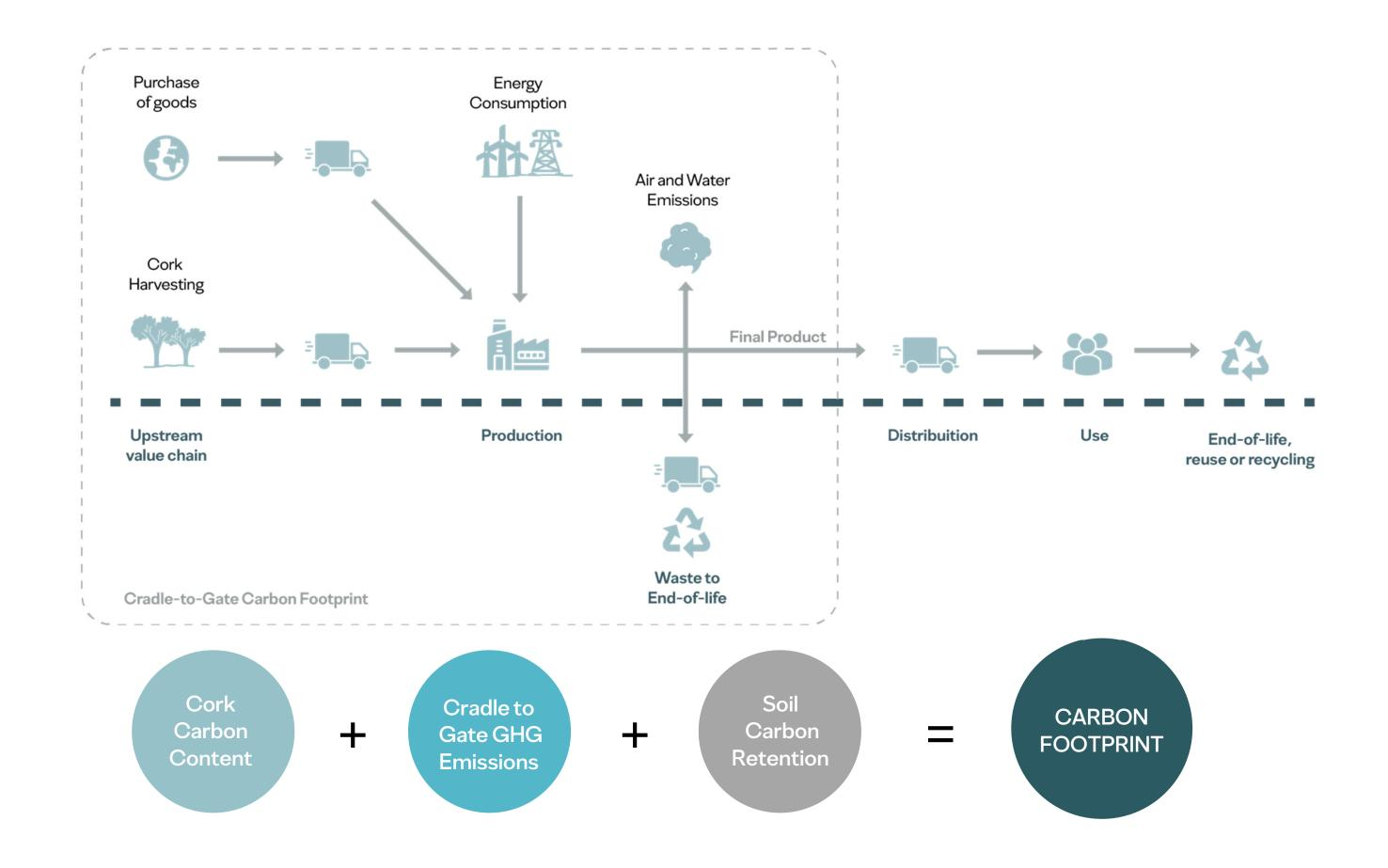
1.
Study




# 1. Study

2. Carbon Footprint

3.
Conclusions





# Context



Corticeira Amorim has been a market leader in the cork industry since its founding in 1870. The company, a global leader in the production and supply of cork stoppers, has its own distribution network, giving it a unique competitive advantage in offering the perfect stopper for any segment and type of wine and spirits, everywhere in the world.

Amorim Cork is the world's leading producer, supplier, and distributor of cork stoppers. The most advanced production techniques, unmatched quality control, and extensive know-how ensure unrivalled security in the supply of cutting-edge products.

Cork is an ecological, sustainable and 100 % natural raw material.

The main goal of this study is to quantify the greenhouse gas emissions generated by the **Twin Top**<sup>®</sup> stopper produced by Amorim Cork, using a life cycle approach.

The Twin Top® stopper offers excellent performance for high-speed bottling lines. Based on the technology used in champagne corks, with an agglomerate body and a natural cork disc on each of the tops, it is ideal for fruity wines that are not intended for long periods in the bottle.

Size (mm x mm)	Weight (g)	Composition
44 x 23.5	5.32	74.35% cork granulate 11.69% cork disc 11.51% glue 2.46% treatment product

# Methodology

The carbon footprint presented in this report was calculated in accordance with the ISO 14067:2018 standard, using a life cycle analysis approach that assesses the potential impacts of a product in its different phases, and whose methodology is described in the ISO 14040/44:2006 standard. This study was verified by an external, accredited entity which issued a verification opinion based on the emissions, removals and storage of greenhouse gases presented in the GHG statement "Twin Top® Carbon Footprint, 02-13-2025, v1" and its summary "Carbon Footprint - Twin Top® Executive Summary 02-13-2025, v1". The summary is available at: https://www.amorimcork.com/en/sustainability/studies-and-certificates/

Using standard 14067:2018 as a basis, and in order to standardize the calculation of the carbon footprint of its products, Amorim Cork has drawn up an internal procedure for this process PG.GR.DSI.012.0 - Carbon footprint of products.



## Approach

Cradle-to-gate (from the extraction of raw materials to the finished product when it leaves the factory).



# Life Cycle Stages Assessed

Cork production and harvesting, cork boiling, grinding, granule treatment, molding and extrusion, disc production, disc gluing, mechanical finishing, washing, electronic sorting, branding, surface treatment and packaging.



### Method

The impact of  $CO_2$  emissions over a 100-year period was calculated using the IPCC 2021 GWP100 (v.1.02)' method from the SimaPro v9.5 program. The GHG calculation relies on conversion factors sourced from the Ecoinvent v3.9 database, which is derived from the Sixth Assessment Report of the Intergovernmental Panel on Climate Change (IPCC) published in 2023.



### **Functional Unit**

1000 stoppers

7

# Data Collection and Quality

#### **Annual Production Data**

Raw material consumption Secondary material consumption

(chemicals, packaging materials)

Water and energy consumption

Annual cork stopper production

Management control

## **Secondary Data**

Transport related factors Emission factors linked to steam production Forestry Management

Ecoinvent v3.9 data base

\*It was assumed that all the cork raw materials entering the system possess a similar amount of stored carbon. The estimate of the enclosed CO2 is determined by the atomic weights of carbon (12) and carbon dioxide (44). The calculation considers the carbon fraction of 55% (dry basis) and the moisture fraction of 6% present in cork (Dias et al., 2014b).

Emissions from biomass energy production are considered neutral because it is assumed that the CO2 released during the process was previously captured and therefore results in a neutral net balance of CO2 emissions.

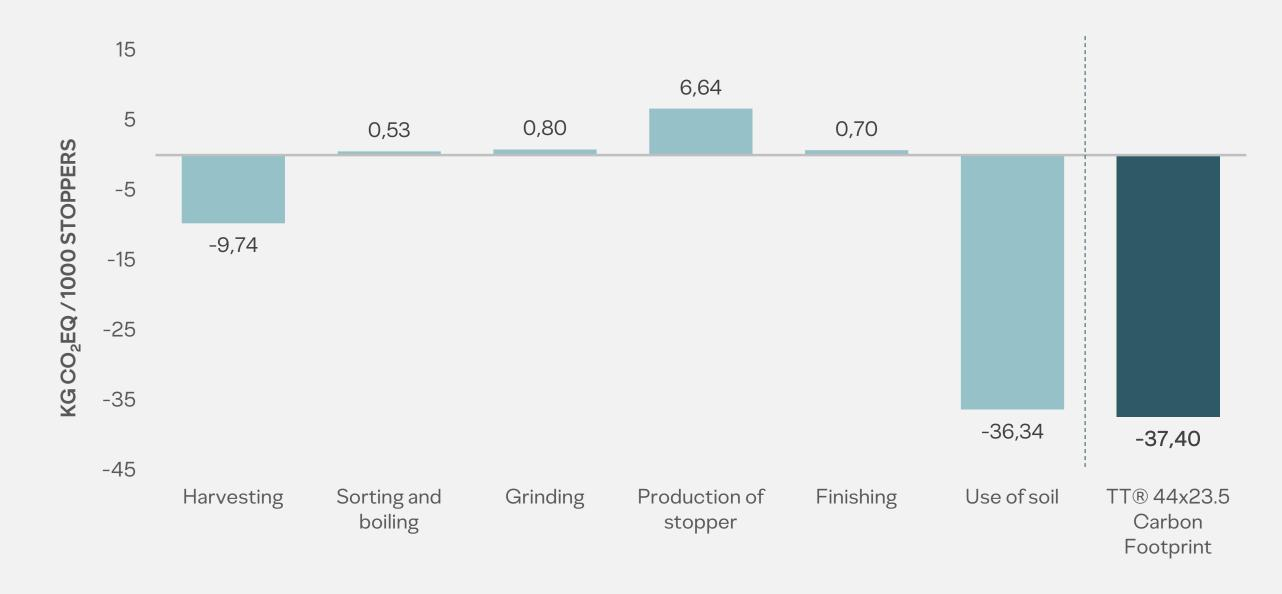
The land use estimate considered the cork yield potential of cork oak trees (Pereira and Tomé, 2014) and the typical extent of soil root occupation (which absorbs CO<sub>2</sub> over its lifespan) (Woodland Trust & IFN6). The carbon sequestration value resulting from the land usage of cork oaks was determined by considering the soil occupation required to manufacture 1000 stoppers (as indicated in the UF study) and the soil carbon storage per cork oak (as specified in Table 6-14 of the NIR, 2023).

8

2. Carbon Footprint



# Results



Twin Top® carbon footprint, according to standard 14067:2018: -37.40 kg CO<sub>2</sub>eq/1000 stoppers.

10

# Results



# 3. Conclusions



# Conclusions



The results based on 2023 data show that, according to a cradle-to-gate approach, the greatest impacts are associated with the production stage, which includes the molding, disc gluing, finishing and washing processes. Emissions from this stage account for 77% of production emissions.

Production emissions have a total impact of 8.66 kg  $\rm CO_2eq$  per 1000 stoppers. Considering the carbon contained in the cork (9.74 kg  $\rm CO_2eq$  per 1000 stoppers) and land use (36.34 kg  $\rm CO_2eq$  per 1000 stoppers), this results in a product carbon footprint of -37.40 kg  $\rm CO_2eq$  per 1000 stoppers, in a cradle-to-gate approach.

Carbon Footprint – Twin Top® February 2025

**AMORIM** 



# Glossary

**GEE** Greenhouse Gases

IFN6 Sixth National Forest Inventory (Institute for Nature Conservation and Forests) **CO<sub>2</sub>eq** Carbon dioxide equivalents

INERPA Inventário Nacional de Emissões por Fontes e Remoção por Sumidouros de Poluentes Atmosféricos (Agência Portuguesa do Ambiente)

**TCA** 2,4,6-Trichloroanisole

14

**UF** Functional Unit

**UI** Industrial Unit

Carbon Footprint – Twin Top® February 2025

# Technical Data Sheet

#### Title:

"Carbon Footprint – Twin Top®: Executive Summary, 02-13-2025, v1"

#### A study conducted by:

Amorim Cork, S.A. Email: amorim@amorim.com

#### **Coordination:**

Ana Maria Matos

#### **Project Leader:**

Sara Beatriz Silva

#### With the support of:

Marco Castelo Beatriz Alves Luís Miguel Silva Daniela Nascimento José Sirgado Ana Mendes

Amorim Cork, S.A. All rights reserved Santa Maria de Lamas, Portugal February 2025



#### ABOUT AMORIM CORK

Amorim Cork is the world's largest producer and supplier of cork stoppers, trusted by leading wine producers in an industry that is continually expanding and reinventing itself.

With subsidiaries in all the main wine-producing countries, from Europe to South Africa, Australia and South America, Amorim Cork sells to more than 22,000 customers, including some of the world's most renowned wine and Champagne brands.

The company offers a portfolio of high-quality solutions with impeccable sustainable credentials, from natural cork stoppers to technical stoppers. With over 150 years of history, the company demonstrates a comprehensive commitment to innovation. A strong investment in R&D has launched some of the most advanced sorting technologies on the market for still and sparkling wine cork stoppers, such as NDtech<sup>®</sup>, Naturity<sup>®</sup> or Xpür<sup>®</sup>.

Innovative production technologies, unbeatable know-how and excellent quality control are some of the reasons why the world's leading wine and sparkling wine producers trust Amorim Cork to protect their best wines.

#### www.amorim.com

All rights reserved Santa Maria de Lamas, Portugal February 2025

